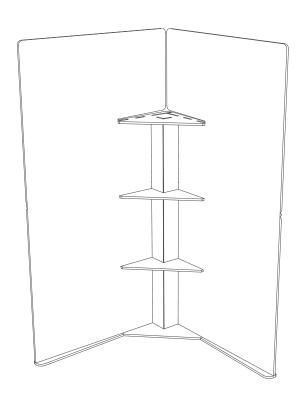
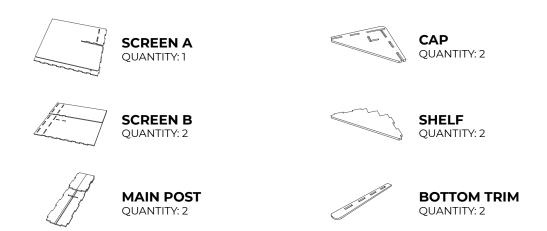


90DEG CORNER SCREEN 2



PARTS & HARDWARE

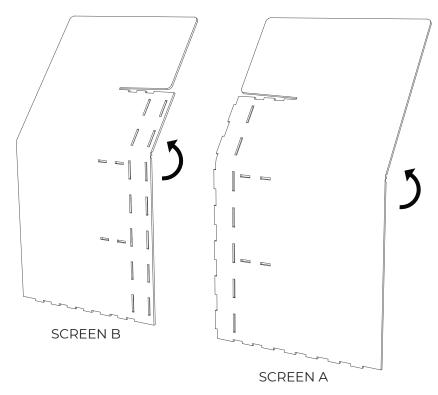


Thank you for your order!

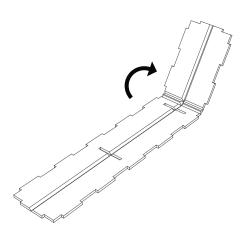


90DEG CORNER SCREEN 2

1 UNFOLD SCREEN A AND SCREEN B.



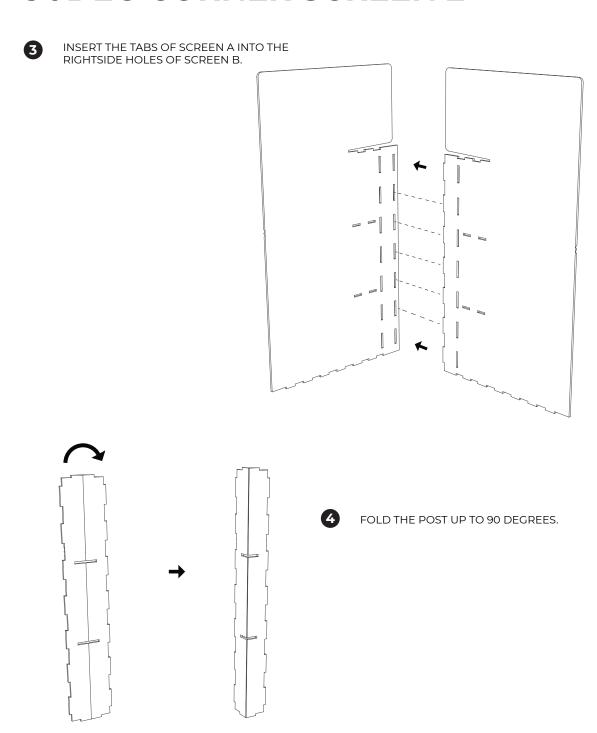
2 UNFOLD THE POST.



Thank you for your order!



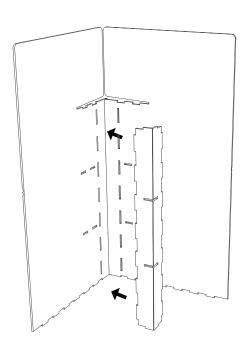
90DEG CORNER SCREEN 2



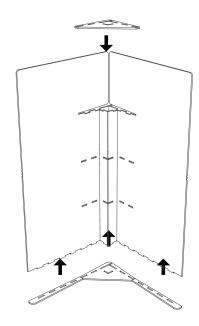
Thank you for your order!



90DEG CORNER SCREEN 2



5 INSERT THE TABS OF THE POST INTO THE HOLES ON THE SCREENS.
(THIS IS A 2 PERSON TASK)



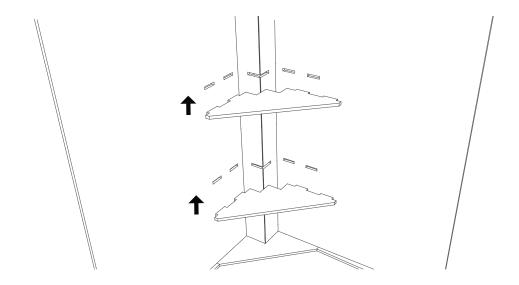
6 PUT THE CAPS AND THE BOTTOM TRIMS ON TO LOCK UP THE STRUCTURE.

Thank you for your order!



90DEG CORNER SCREEN 2





Thank you for your order!